MASTERSERICET





WOKEN FROM A DREAMLESS SLEEP by the rattling of the train, you realise you have arrived at a new place, a place destined to be either a haven or a final grave for your family. Your current state is unsightly at best—forced to hide in a luggage car, confined within boxes full of dirt. This indignity protects your family until they can finally wake from their slumber. You have all spent far too much time dreaming; years, perhaps decades. It is finally time to take matters back into your hands.

How has the world order changed during your absence? The Veil that covers the truth of your existence from the mortals—is it still strong? Do the agents of the Inquisition still scour the world for you? And more importantly, will this city succumb to your will, like the ones before it? First there will be the struggle for survival, then for power and, finally, for dominance.

History exiled you from castles and crypts long ago. In this new century you are wanderers, searching endlessly for a new home, new servants and fresh, fervid blood.



"Stay Inside" Warn Att- Punicy **Community Leaders**

VIGILANTES RULE THE STREETS

Street Crime Increases by 300%

is a cooperative game, where all players play on the same side and will either win or lose together. You play as a vampire clan slowly

regaining its former power. With the help of your minions you will fight against the agents of the Inquisition, cast fear into the hearts of the people with your hunts, and shape dread sigils in different city districts, all in preparation for the grand Blood Moon ritual that will confirm your grasp on the city and its fate. But beware, the longer you prepare for the ritual, the harder it will be to complete it. Your enemies are searching for you constantly and when they find you, even vampire magic may not stop them.

> The fate of your family will be decided in the coming days. Will you turn this city into your domain—or lose it to lesser mortals?

COMPONENTS

TITLE

DAY/NIGHT EFFECT

- includes:
- This Rulebook
- 9 District tiles
- 2 Veil trackers
- 6 Vampire miniatures
- 6 Vampire sheets
- 54 Event cards (18 each of level I, II and III)
- 13 Relic cards
- 10 six-sided dice
- 3 punchboards with markers and tokens:
 - 6 Vampire tokens
 - 6 Kill Count markers
 - 6 Dread Sigil tokens
 - 22 Blood tokens
 - 1 Veil marker
 - 1 Leading Vampire token
 - 12 Agent tokens
 - 9 Minion tokens

DAY EFFECT

DISTRICT TILES

The city is made up of **9 district tiles**. Each district has its own unique effect that either triggers during the day, or may be activated by one of the characters during the night.

As long as there are more agents and minions in this district, all vampires cannot use their abilities and relics, both during the day and night phase.

NIGHT EFFECT

> Spend 2 AF to recruit 1 minion into any district instead of this one Increase 🙆 by 1, like in a normal recruit action.

If there are more minions than agents in this district, you may expose and move 1 agent from any other district to the Asylum.

If there are more agents than minions in this district, move 1 minion from any other district to the Asylum.

VAMPIRE SHEETS, MINIATURES AND TOKENS

There are six playable **vampires** Agnieszka, Imre, Ishtvan, Laszlo, Mila, and Nevena. Each vampire has their own **vampire sheet**, serving as a reference for their actions, abilities, and kill counts. On the game board, each vampire is represented by a **vampire miniature** (or by a colored vampire token, if you prefer).



DREAD SIGIL TOKENS

Each vampire can conjure their own unique dread sigil to enshroud one of the city districts with powerful magicks. Doing so adds a new effect to the district and moves the Family closer to victory.

AVAILABLE ACTIONS



KILL COUNT MARKERS

Use these markers on the **kill count tracker** on each vampire's sheet by slotting them into the appropriate diagonal cut.

VEIL TRACKERS AND MARKER

There are two double-sided veil trackers, one side for each player count. Increasing (moving to the left) or decreasing (moving to the right) the veil o using the veil marker shows how effectively you are operating without exposing the Family. As the marker gets down to zero, the vampires draw closer to their ultimate exposure and defeat.



4



EVENT CARDS

There are 54 event cards, divided into decks I, II, and III, each with 18 cards. Shuffle these decks separately before the start of the game. Based on the chosen difficulty, more or less cards go into the event deck.

Each round, you draw an event card that indicates, in conjunction with the veil **tracker**, how many **agents** appear and in which districts. Many event cards drastically modify the game, providing new opportunities or adding more challenges.

BLOOD TOKENS

Use **blood tokens** to track each vampire's stamina, spend blood tokens to activate their abilities, and recover them by



hunting mortals. Each vampire can normally have up to 4 blood tokens. A vampire losing all blood becomes **drained** (see page 16).

LEADING VAMPIRE TOKEN

The leading vampire token shows which character acts first in the round and makes decisions in difficult situations. It is double-sided to act as a reminder to the players whether it is day or night.



RELIC CARDS

Relic cards represent valuable artifacts you can find at the museum. Possessing and using relics requires a vampire to reach a certain **kill count o** first. Each vampire can hold a maximum of 2 relic cards.

AGENT TOKENS

Agents are your main adversaries. They are adepts of the Inquisition - an ancient order of vampire hunters. They operate in secrecy and must be flipped to their 'exposed' side before you can deal with them.

MINION TOKENS

Minions are loyal servants of your Family. They help you keep city districts under control and defend you from the agents of the Inquisition. Ultimately, they serve as sacrifices in magical rituals. All vampires can use minions, regardless of who recruited them. You can choose which side of the minion token to use (showing a woman or a man). This has no effect on gameplay.

DICE

Six-sided **dice** are used in combat and some specific game situations. Hidden side



Exposed side

> Man side



Woman side





R egardless of the number of players, you can use 2-5 vampires in a game. A single player can control more than one vampire. You can play solo with two or more vampires. You can play a two player game with five vampires, splitting them however you want. During the game only the number of participating vampires is relevant.

Always use the veil tracker corresponding to the total number of vampires. So, if you play with two players with two vampires each, use a tracker for four, not for two.

The leading vampire token applies to a vampire, not to a player. To make passing the token easier, arrange the vampire sheets in the order of play. In your first couple of games, use this number of vampires:

- 3, 4 or 5-players: one vampire per player;
- 2-players: one or two vampires per player;
- Solo game: 2-5 vampires.

When you're familiar with the rules, you can use any number of vampires per player.

For your first game, the following vampire combinations are recommended:

- 2 vampires: either Imre and Mila, Agnieszka and Laszlo, or Imre and Laszlo.
- 3 vampires: Agnieszka, Ishtvan, and Mila.
- **4 vampires:** Agnieszka, Imre, Nevena, and Laszlo.



- Lay out the **district tiles** in a 3 x 3 square, with all districts oriented the same way. The railway station must always be placed in the top left corner of the city. Place the other districts randomly. Only orthogonally connected districts are considered adjacent.
- 2. Decide how many vampires you will use during this game and how you will distribute them.

Pass the **vampire sheets**, **vampire miniatures**, and **dread sigils** for the vampires you are using to their respective players. Return the components belonging to any unused vampires to the box.

Fut 4 blood tokens on each vampire sheet. Slot the matching colored kill count marker next to space 0 of each vampire's kill count tracker.

- 3. Place all the **vampire miniatures** on the railway station district tile.
 - If you are playing with 2 vampires, place 2 minions on that district.
 - If you are playing with 3 vampires, place 1 minion on that district.
 - If you are playing with 4 or 5 vampires, do not place any minions on that district.
- **4.** Take the **veil tracker** corresponding to the number of characters in your game. Place the veil marker on space 6.
- 5. Place the number of agents stated on the veil tracker near the district tiles. Return the rest of the agent tokens to the box.
- 6. Put remaining minions and two extra blood tokens near the agent tokens. This is your token reserve. Return the rest of the blood tokens to the box.
- 7. Shuffle each event deck separately. Choose your difficulty level and draw the following number of cards from each event deck without looking.

- Easy: 6 cards from each deck;
- Medium: 5 cards from each deck;
- Hard: 4 cards from each deck.

Form a stack from these cards, with the Act III cards on the bottom, the Act II cards in the middle, and the Act I cards on top. This is your event deck for this game. Return the rest of the event cards to the box.

- 8. Shuffle the **relic deck** and place it somewhere near the museum district.
- 9. Take two dice for every vampire in the game. Roll and place them near the district tiles, without changing their values. This is your dice reserve, shared among all the characters. Return the rest of the dice to the box.
- **10.** Give the **leading vampire token**, day side up, to the player with the sharpest teeth. If this player controls multiple characters, they should select one to take begin as the leading vampire and place the token on their sheet.

You are now ready to turn this city into your domain!

DICE RESERVE

Dice are used for combat and for some special effects. During the game, dice are stored in the reserve near the district tiles, with their values visible.

When you need to use dice, select one from the reserve and set it aside. The value on that selected die influences the result of the combat or special effect.

Once a die is set aside, it is out of the game until all dice from the reserve are used.

When the reserve is empty, take all the dice, roll them and create a new dice reserve without changing the dice values.

PLAYING THE GAME

The game is played over a series of rounds, each consisting of a day phase, followed by a night phase. During the day, events are resolved and agents appear. During the night, vampires take their turns.



DAY PHASE

During the day phase, complete the following steps in order:

1. PASS THE LEADING VAMPIRE TOKEN (IGNORE THIS DURING THE FIRST ROUND)

Pass the leading vampire token to the next vampire clockwise, flipping it to the day side as a reminder that you begin the round with the day phase.

Usually this means giving the token to the player to your left, but if there are more vampires than players, pass the token to the next vampire clockwise, regardless of who controls that vampire. Skip this step during the first round of the game.

2. RESOLVE DAY DISTRICT EFFECTS

The leading vampire announces and resolves all **day district effects** (marked on a district tile with the symbol).

These can be resolved in any order. However, the effect of one district must be fully resolved before resolving the effect of another district. Because the situation in one district may affect other districts, the exact order of resolution for different districts is up to the players to decide, but the final decision should always be made by the leading vampire.

EXAMPLE: One agent and one minion are in the museum, and one minion is in the asylum. The museum effect only activates when there are more minions than agents there. So the players decide to resolve the asylum first, moving their agent from the museum. Now they can also resolve the museum effect and get a valuable relic.

3. DRAW AND RESOLVE AN EVENT CARD

The leading vampire reveals the top card from the event deck and resolves it. Each card features a city grid, indicating the districts where new agents appear. First place the new agent tokens, hidden side up.

Refer to the veil tracker to see how many agents appear in each district, depending on the current position of the veil marker. If the veil is at 4 to 6, use the numbers below to the left; if the veil is at 1 to 3, use the numbers below to the right.



- For district positions marked with a red cross, there is always a single number.
 Place the indicated number of agents into the district at that position in the grid.
- 2. For district positions marked with a blue-gray cross, there will be either two of the same numbers or two different numbers. When the numbers are the same, place the required number of agents into both districts at those positions. When the numbers are different, you can decide where to allocate that number of agents.

After the card is resolved it is usually returned back into the box, though some cards stay in play and have continuous effects.

After agents are placed, the leading vampire resolves the event card's text. Sometimes this effect adds even more agents to the board. Remember that new agents enter the city with their hidden side up, unless specifically stated otherwise on the card.

8

DECREASING THE VEIL

If, because of the city grid and/or the event card text, you place or move one or more agents into a district with a minion or nondrained vampire, you must decrease the veil by 1 (once per district, not once per agent).

Whenever you need to add an agent into a district and you have no agents available in the reserve, you must decrease the veil by 1 for each agent you couldn't place.

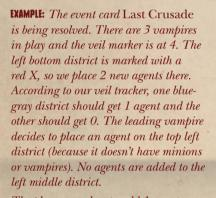
When you have to decrease the veil tracker because of an event, do so after the card is completely resolved.

4. AGENTS HUNT THE VAMPIRES

During the day, in each district with at least one non-drained vampire and at least three agents, a combat occurs.

If there are multiple districts that apply, the leading vampire decides the order in which fights are resolved.

Before the combat begins, flip all agents in that district to their **exposed** side. The combat is then resolved following the **Combat** rules (see page 14). Daylight renders vampires weaker: they cannot fight with their full strength and will be more vulnerable than when they fight at night.



The player now has to add 1 agent into each non-sigillated district with no agents, vampires or minions. There are 3 districts like this, but there is only 1 agent token left in the reserve. The player adds an agent to a district of their choice and then moves the veil marker from 4 to 2. Also, because the agents entered a bottom-left district with 2 vampires in it, the veil marker now goes down to 1. Now the players really are in trouble, as the vampire in that district will have to fight against 3 agents in the next step!

Now the Last Crusade card has been_ resolved, there are 3 agents in the bottom left district. These will fight a vampire hiding there. First, flip all the agent tokens to their exposed sides. Then, a day combat is resolved (see page 14).



NIGHT PHASE

During the night phase, each vampire can execute a number of actions by spending action points

(APs). Each vampire gets 2 action points at the beginning of the night phase, though this amount can change later in the game.

The leading vampire flips the leading vampire token to the night side as a reminder, then takes their actions first.

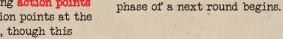
The next vampire clockwise then takes their actions, followed by the next, and so on until all vampires have acted once. You must finish all your actions before passing the turn to the next vampire.

When it is a drained vampire's turn to act, they receive 1 blood and the veil is decreased by 1. Then, the vampire acts normally.

The player controlling the active vampire decides how to spend their available action points and makes all the decisions regarding them. You can perform the same action more than once, if necessary.

The actions are summarised on your vampire sheet's kill count tracker. Some actions are available to you from the beginning of the game, while others become available after you reach a certain number on your kill tracker.

EXAMPLE: You will be able to start a Wild Hunt after your kill tracker has reached 4.



VAMPIRE ACTIONS

KILL COUNT	Available Action	# Action Points
0+	Move into adjacent district	1
0+	Expose all agents in your district	1
0+	Fight exposed agents in your district	1
0+	Recruit a minion and increase veil by l	5
0+	Activate night effect of your current district	1-5
0+	Use your own Blood ability	0
1+	Hunt: gain 1 blood token	1
2+	Give and/or take a relic from another vampire in the same district	0
4+	Start a wild hunt: gain blood up to maximum, decrease veil by l	1
6+	Use your own Dark ability	0
9+	Sigillate a district (-1 minion)	1
9+	Initiate the Blood Moon ritual	1

"Your vampire" always refers to the vampire

After all characters have spent their action

points, the night phase ends and the day

performing the current action.

MOVE INTO ADJACENT DISTRICT

Some prefer to swiftly traverse the city in their bat form, others ride in a limo or blaze through on a motorcycle.



Move your vampire into an adjacent district. While moving, vampires can take minions with them; move the necessary number of minions along with the vampire.

EXPOSE AGENTS


You can't simply see an agent in crowd. It's not like they wear black glasses or some uniform. Finding and revealing their identities requires many special efforts.



Flip all agents in the same district as your vampire to their exposed side. Agents that are already exposed remain that way.

FIGHT THE AGENTS


When you know who your enemies are, don't wait for them to attack you. It's always better to deal with them immediately.



Your vampire fights all exposed agents in the same district. Agents with their hidden side up don't participate in combat. Unlike fights during the day, when you attack agents by yourself during the night, you may choose any dice from the reserve.

RECRUIT A MINION

To reign over mortals, vampires need other mortals. There are those who will serve out of fear, zeal, passion or simply a need for money. After they are initiated, their will is yours to command.

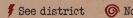


Take 1 minion token from the reserve and place it in the same district as your vampire. You cannot recruit minions when there are no minion tokens left in the reserve.

A new minion helps the Family to stay in the shadows: also increase the veil by 1.

USE NIGHT DISTRICT EFFECT

Behind the facade of offices, restaurants, shops and condos, there is a secret network that vampires use to advance their cause.




Mot affected

0+

If your vampire is in a district with a night effect, you can activate it using the listed amount of action points. A district can be activated multiple times during the same game round. The effect always refers to the vampire who activated the district.

USE YOUR BLOOD ABILITY

One of the defining vampire traits and part of what makes them so powerful is their supernatural abilities, honed during a seemingly endless lifespan.



Each vampire has their own unique blood ability that usually can be activated by spending blood tokens during the night (except for Laszlo's ability that can be used during any combat, day or night). You don't spend any action points on blood abilities. If your vampire becomes drained by paying the cost of the ability, it still fully resolves.

Agents removed by a Blood ability increase your kill count. However, minions created by a blood ability do

HUNT

not increase the veil.

Hunting is not a pastime for a vampire—it is a matter of survival. Out of sheer hunger or just to rejuvenate themselves, vampires still resort to preying in the dead of night.



Your vampire gets 1 blood token. Take it from the reserve and place it on your vampire sheet.

Each vampire can have up to a maximum of 4 blood tokens (or 6 with the 'Pristine Blood' relic).

EXCHANGE RELICS

Relics are hard to procure, but for sake of the Family's common goals, it is imperative to make sure those powerful artifacts are in the right hands.



Mot affected

2

Your vampire can exchange a Relic card with another vampire in the same district. You can also simply give or take a Relic card. This doesn't cost any action points, but both vampires must still comply with their own limits for the number of relics they can have.

START A WILD HUNT

Sometimes insatiable hunger, a guileful scheme or simply a struggle to survive compels a vampire to forget about caution and paint the town red.



O Decrease by 1

Your vampire gains blood tokens up to the maximum (4 tokens, or 6 with the 'Pristine Blood' relic). Take the necessary number of tokens from the reserve and place them on your vampire sheet.

Wild Hunt causes such havoc it is impossible for it to go unnoticed by mortals; therefore you must decrease the veil by 1.

USE DARK ABILITY

As vampires take more and more lives, their souls strengthen their bonds with darkness itself, unraveling powerful and long forgotten tenebrious arts.



See ability

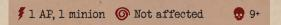
💀 6+

Unlike Blood abilities, your vampire gets Dark abilities after reaching 6 on their kill count track. Dark abilities are used during night (except for Laszlo's) and require decreasing the veil as the cost. However, if paying that cost lowers the veil down to 0, the game ends immediately and the players lose; even if resolving the ability would have caused the veil to go up.

Agents killed by a Dark ability increase your kill count. However, minions created by a Dark ability do not increase the veil.

SIGILLATE A DISTRICT

Vampires need their own domain. And with time, they created powerful rituals to slowly transform any place into their own turf.



Your vampire can **sigillate** their district if there is at least one minion there and no agents or other dread sigils. Spend an action point, remove a minion from the district, and place your dread sigil into the district.

Each vampire only has a single dread sigil and can only sigillate one district.


A dread sigil adds a new effect into the district where it is conjured. This effect works passively and doesn't require an activation.

Sigillated districts are also considered to always have more minions than agents,

even if there are actually no minions there. Sigillated districts still retain their original effects and may be activated after the dread sigil is placed.

INITIATE BLOOD MOON RITUAL

Performing this ritual is the culmination of all the Family's efforts, as it will finally give them power over the city.



If your vampire takes this action successfully, the game ends with a victory for the players. However, you can only initiate the ritual when all dread sigils are already placed into districts, all vampires are in the same district with no agents, and there are also at least the same amount of minions as vampires in the district.

l

VICTORY AND DEFEAT

PERFORMING THE RITUAL

To win the game, players must perform a Blood Moon ritual. This takes several stages:

- Each character must seal a district of the city with their dread sigil.
- All vampires must gather in a single district, with no agents present. There must also be at least the same number of minions as the number of vampires in the district.
- Finally, one of the vampires must begin the ritual using an INITIATE ELOOD MOON RITUAL action.

If the vampires manage to complete these tasks, they subjugate the people of the city with their magic, securing a source of blood for many years to come.

END OF THE GAME

The game ends immediately in three cases:

The Blood Moon ritual is performed. The vampires turn the people of the city into their obedient herd. The players win.

The veil marker reaches zero (the 'Vampires hunted down and destroyed!' box). The people of the city uncover the truth about the vampires and hunt them down. The players lose.

A player must draw an event card from an empty event deck. The agents of the Inquisition consolidate their army of vampire hunters in the city. The vampires run out of time. The players lose.

COMBAT

C ombat can occur during both day and night. Only one vampire is initially involved in a combat, fighting against a group of agents in the same district. Other vampires may get involved in the fight, if the first fighting vampire becomes drained.

Fights during the day and night are resolved similarly, with a few differences.

NIGHT COMBAT

Fighting vampire: the vampire who initiated the fight with FIGHT AGENTS action. The player use any dice from the reserve.

Opposing agents: all exposed agents in the same district. Hidden agents do not participate in combat and are ignored.

DAY COMBAT

Fighting vampire: a non-drained vampire in a district with three or more agents. If there are several vampires in that district, players choose who will fight. The player can only use the dice with the lowest values.

Opposing agents: all agents in the same district. Flip all agents in the district to their exposed side before the combat begins.



GENERAL COMBAT RULES

At the beginning of the combat, the fighting vampire can remove any number of minions from the district they are in to also remove the same number of exposed agents from the district.

Then, the player picks a die from the reserve for each exposed agent still in the district (any die at night, the die with the lowest value during day combat).

Resolve the effect of the used die immediately, according to its value:

- 1 or 2: The agent stays in the district and the fighting vampire loses 1 blood;
- 3 or 4: Remove the agent and the vampire loses 1 blood;
- 5 or 6: Remove the agent.

The player continues to pick dice, one by one, until the number of used dice matches the initial number of exposed agents in the district.

If there are not enough dice in the reserve, the player must first use and apply all the available dice, then roll all the dice again and continue to pick the necessary number of dice.

If the fighting vampire loses all blood and becomes drained, another non-drained vampire in the same district must become the fighting vampire. If all vampires in the district are drained, the combat ends immediately, even if you used less dice than the number of exposed agents.

INCREASING THE KILL COUNT

During combat, fighting vampires can increase their kill count by one for each agent removed. For agents removed by minions, increase the kill count of the first fighting vampire. For agents removed by using dice, increase the kill count of the vampire who is fighting at the moment a die is used.

COMBAT EXAMPLE


In a 3-player game, Ishtvan and Mila are in the district with 1 minion and 4 exposed agents. Dice in the reserve have values 6 and 2. Ishtvan spends one action point to start the combat.



First, the player who controls Ishtvan decides to remove the minion from that district to remove 1 agent.



Now Ishtvan has to fight 3 agents and the player must pick 3 dice from the reserve.



Ishtvan picks the only 2 dice in the reserve, with 6 and 2. One agent is removed (using 6) but Ishtvan loses his last blood token (using 2) and becomes drained — lay down his miniature or flip his token.

Mila is also in the district, so the fight must continue. The player rolls all six dice to pick the third one. New values are 1, 1, 3, 4, 4, 4. Mila picks a dice showing 4, removing another agent and losing 1 blood token.

In total, two more agents have been removed from the district (for dice 4 and 6) and one survives.

Ishtvan's kill count is increased by 2 (1 for the minion and 1 for the dice) and Mila's kill count is increased by 1.



15

DRAINED VAMPIRES

f, after combat, using an ability, or as a result of some other effect, a vampire no longer has any blood tokens, they are considered **drained**.



Lay their miniature down or flip their token over to the drained side in the district where this happened. If the vampire had any action points left, the points are lost. A drained vampire is mostly ignored by agents, as they look dead. They cannot be attacked during the day and, when an event card adds an agent into a district with only a drained vampire, you don't have to decrease the veil.

If a drained vampire gains a blood token from any effect, they are no longer drained - flip the token back over, or stand the miniature up.

At the start of a drained vampire's turn, during the night phase, they gain 1 blood token. However, the vampire's resurrection won't go unnoticed - you must also decrease the veil by 1. Then, the vampire acts normally.

Relic Cards

D uring the the game, vampires can find powerful artifacts called relics. **Each vampire can only have up to 2 relics**. You can possess and use one relic once your kill count reaches 2, and you can possess and use two relics once your kill count reaches 5.

Vampires procure artifacts by using the effect of the museum district. When this district is activated, the leading vampire draws the top card from the relic deck, reveals it to everyone, then passes it to a vampire of their choice. The leading vampire can choose any vampire that is allowed to have a relic or relics, themselves included.

However if no one can have a relic yet, don't draw a card at all.





When they are in the same district, vampires can exchange relics. This doesn't cost any action points, but the exchange must still involve a character currently taking their turn.

An exchange can be done in any way (it can be one-sided), but it cannot result in any vampire having more relics that they are currently allowed to have.



Whenever a vampire gets a relic over their current limit, they must immediately discard one; either one of the relics they got previously or the new relic.

All relics can be used only during the night phase, according to the specific text on the card. Most of the relics provide new opportunities for their owners. Some of the effects are passive, and others can be activated by spending action points, blood, or even decreasing the veil.

Some relics may be put into a district, adding some effect to it, like dread sigils. Flaced relics are not owned by any vampire, and they cannot be picked up or moved again. There can be multiple relics placed into the same district, even one with a dread sigil.

CHARACTER SELECTION TIPS

The flow of the game and the strategies open to you are mostly dependent on your character choice. So, take your time and explore all the vampire abilities.

Some vampires, like Mila, can be effective from the start of the game. Others only realise their true potential toward the end, like Ishtvan, whose dread sigil and Dark ability can swiftly fulfill the victory conditions during the endgame.

Think about how your characters will synergize with each other.

For example, Agnieszka can lure the agents for Ishtvan's Demon Summoning or Laszlo's combat during the day. On the other hand, she can also divide the agent groups, opening up more opportunities for effective usage of Nevena's abilities.

Imre can help Mila to recover blood after a Temptation, but he also can help Laszlo by focusing on exposing agents.

Have fun finding the vampiric combination best suited to your own playstyle!



FREQUENTLY ASKED QUESTIONS

Can a die value go below 1 or above 6?

No. When any effect would cause a die value to go beyond these numbers, they remain at 1 or 6 respectively.

Which districts are considered adjacent?

Districts connected either vertically or horizontally (but not diagonally) are considered adjacent.

Will day district effects trigger with same number of agents and minions there?

No, one side must dominate at least by 1 token. There is one exception: sigillated districts are always considered as having more minions than agents.

What happens if we need to increase the veil, but it is already on 6?

The veil cannot increase above its maximum of 6, so nothing happens.

What happens if we need to replace an agent with a minion, but no minions are left in the reserve?

Remove the agent token without replacing it.

What if we need to replace a minion with an agent, but no agents are left in the reserve?

Remove the minion token, and don't forget to decrease the veil by 1 if this replacement came from an event card.

Some event cards are placed into a district and must be removed when certain conditions are met. When should we check for these conditions?

Cards of this type are discarded immediately after their condition is fulfilled, but not before their placement on a district or vampire sheet.

For example, if the leading vampire has 1 blood left and the 'Curse of our Clan" event card is drawn, first you place the card on the leading vampire sheet; then, 1 blood is lost and that vampire becomes drained. The discard condition is now met, so the event is discarded and veil is increased by 1.

Should you decrease the veil when an agent enters the Asylum district with a minion?

No, the veil should be decreased only for the agent who appeared in the district with the minion or non-drained vampire during the event card resolution. District effects, relics, sigils and vampire abilities only affect the veil when it is specifically stated.

How exactly do we use Laszlo's abilities?

Laszlo can use one or both of his abilities whenever he fights against agents, immediately after he selects dice. You can use his abilities any number of times, as long as you can pay the costs.

Should we resolve an event card used by Nevena's ability?

No, whenever Nevena draws or discards an event card, it's only used to decide the area of effect of her ability. The card itself doesn't resolve.

When I use 'Distortion Timepiece' and then give it to another vampire, can they immediately use it?

No. This relic can only be used once per game round, regardless of how it changes hands.

If an event card should have added an agent into a district with a minion, but I've used 'Funerary Urn' to add this agent to the Funerary Urn's district instead, should we still decrease the veil?

If there are no minions or non-drained vampires in that district, no.

Only the district where the agent token actually appeared is checked, not the district where it was 'supposed' to appear.

INDEX

Actions	10-12	
Move into adjacent district		
Expose agents		
Fight the agents		
Recruit a minion		
Use night district effect	11	
Use your blood ability	11	
Hunt	11	
Exchange relics	12	
Start a wild hunt		
Use dark ability		
Sigillate a district	12	
Initiate blood moon ritual		
Adjacent districts		
Agents	7-9, 11-13, 17	
Blood moon ritual		
Character selection tips		
City grid		
Combat	14-15	
Combat example		
Components		
Dark abilities10, 12, 1		
Day combat		
Day phase	8	

Dice reserve
Distortion timepiece18
District tiles
Drained vampires16
Dread sigils4, 7, 10, 12, 13, 17
End of the game13
Event cards
Frequently asked questions
Kill count4, 5, 7, 10, 12, 14, 16
Leading Vampire, Leading Vampire token4, 6, 7, 8, 9, 10, 16
Minions
Night combat14
Night phase10
Number of vampires in a game
Playing the game8
Relic cards
Setup6
Vampire sheets4, 6, 7
Vampire tokens4
Veil tracker
Victory and defeat13

MASTERS OF NIGHT

Game Design NIKOLAY ÁSLAMOV

Development TIMOFEY BOKAREV

Artwork TIMUR DAIRBAEV, Anton Kwasovarov, Irina Pechenkina and Ildar Alimov

> A Game Created by IGROLOGY



www.igrology.ru/eng

Graphic Design PETER GIFFORD and ANDREY SHESTAKOV

Layout PETER GIFFORD and HONDA EIJI

Editor PYOTR TULENEV

Translator VLADISLAV GOLDAKOVSKY

A Game Produced, and Distributed Worldwide by ARES GAMES SRL

AREÈ

ïa dei Metalmeccanici 16, 55041, Capezzano Pianore (LU), Italy. www.aresgames.eu Supervision ROBERTO DI MEGLIO and FABRIZIO ROLLA

Additional Proofreading KRISTOFER BENGTSSON and BENJAMIN LUPO

Production ROBERTO DI MEGLIO and FABIO MAIORAWA

Retain this information for your records.

© 2020 Igrology. Masters of the Night is a trademark of Igrology. English Edition © 2020 Ares Games Srl. All rights reserved.